SIZING THE IMPACT INVESTING MARKET 2024



ACKNOWLEDGMENTS

Authors

Dean Hand, Chief Research Officer

Maddie Ulanow, Associate Research Director

Hongyu Pan, Research Associate

Kelly Xiao, Research Associate

Reviewers

The following members of the GIIN team played an important role in reviewing sections of the report: Marin Herold, Emily Litt, Tatum McConnell, Hannah Munger and Lynda Radosevich.

We're grateful to the following individuals who provided valuable input throughout the scoping and report review process: Danielle Brassel at Zurich Insurance Group, Roberta Bosurgi at Impact Europe, David Krivanek at the Impact Investing Institute, Sugandhi Matta at ABC Impact, Marc Moser at Lightrock, Fran Seegull at the U.S. Impact Investing Alliance, Sophia Sunderji at ImpactAssets, Sarah Teacher at the Impact Investing Institute and Yuelin T. Yang at Tsao Pao Chee.

Data Providers

This report was made possible thanks to data shared by Phenix Capital Group, Pitchbook and the many organizations that shared additional data on their impact investing activity with the GIIN over the past 15 years via its investor surveys. A list of the organizations appears in Appendix II.

Further, to streamline the data collection process for both investors and field builders, the GIIN has initiated a multi-year effort to centralize data collection.

This year, we extend our gratitude to several key partners for their valuable support in reviewing our survey instrument and mobilizing their networks for participation. These partners include the African Venture Philanthropy Association, the Asian Venture Philanthropy Network, a Canadian consortium of impact investors, the Impact Investing Institute of the United Kingdom, Investing in Women and Latimpacto. In certain instances, we were also able to assist these partners with their own research initiatives. We deeply appreciate every response we receive, as each one contributes significantly to our collective understanding and progress.

About the GIIN

The Global Impact Investing Network, Inc. (GIIN) is the global champion of impact investing, dedicated to increasing the scale and effectiveness of impact investing around the world. Impact investments are investments made into companies, organizations and funds with the intention to generate positive, measurable, social and environmental impact alongside a financial return. Impact investments can be made in both emerging and developed markets and target a range of returns from below market to above market rate, depending upon investors' objectives. The GIIN builds critical infrastructure and supports activities, education and research that help accelerate the development of a coherent impact investing industry. For more information, visit www.thegiin.org

How to cite

Hand, D., Ulanow, M., Pan, H., Xiao, K. (2024). *Sizing the Impact Investing Market 2024*. The Global Impact Investing Network (GIIN). New York.

TABLE OF CONTENTS

A note from the GIIN's Co-Founder and CEO Amit Bouri Bouri	2
Insights on the sample	
Capital influencers: Institutional asset owners	
Capital influencers: Policy	
Regional and related efforts to size the impact investing market	
Concluding remarks	
Appendix I: Methodology	
Appendix II: Organizations providing data	
Appendix III: References	20

A note from the GIIN's Co-Founder and CEO Amit Bouri

2024 marks 15 years since we launched the Global Impact Investing Network during the 2009 UN General Assembly in New York. Together with leaders from many sectors and continents, we set out to build the critical infrastructure needed to formalize the impact investing industry, and ultimately, scale it with integrity. Through research, tools, standards, convenings, education and a network of over 400 investors from 60 countries, the GIIN is working to secure a sustainable and equitable future for people and planet.

And while we still have a long road ahead — after all, the scale of the world's problems determines the scale of the impact investing industry — there's a lot of progress to honor. One datapoint encapsulates this progress: the size of the market.

Through research, tools, standards, convenings, education and a network of over 400 investors from 60 countries, the GIIN is working to secure a sustainable and equitable future for people and planet.

I'm pleased to share that our research team has determined that the size of the impact investing market is \$1.571 trillion USD. That's \$1.571 trillion USD in assets allocated toward the solutions we need to tackle our collective challenges and reach the Sustainable Development Goals. From building housing for cost-burdened families to making our air and water cleaner, impact investors don't just seek financial returns; they create a more equitable and sustainable world for our children and grandchildren.

In research published in September, we shared that many impact investors reported not just good impact performance, but good financial returns while meeting their fiduciary obligations. Ninety-four percent of respondents to the GIIN's 2024 Impact Investor Survey said that both their financial performance and their impact performance met or exceeded their expectations, which is in line with GIIN research findings over the past 10 years. This is the kind of data we need to amplify to increase traction with mainstream finance and drive more capital to the market.

Impact investing is a movement of people who believe that capital can and should solve our global problems, not make them worse. If you're reading this, I hope you see yourself in this movement. Together, we can shape and secure a future where all people have access to good jobs, economic mobility and a healthy world to live in. We look forward to working with you towards these goals.

Yours in progress,

Cenit Box

Amit

The GIIN estimates that over

3,907 organizations

currently manage

\$1.571 trillion USD

in impact investing AUM worldwide.

Insights on the sample

To calculate the market size figure, the GIIN used generally accepted market sizing principles to inform the methodology and build a comprehensive database of impact assets under management (AUM) managed by organizations deploying an impact investing strategy. Sample characteristics that are known are used in aggregate to make assumptions across the full sample to arrive at an estimate of the supply of capital being used for impact investing strategies—the size of the market. See Appendix I: Methodology to learn more about the analytic approach and the assumptions made to arrive at the figure.

Across a subset of 1,593 organizations, excluding outliers, the average investment portfolio held \$986 million USD in impact AUM, while the median investment portfolio held \$42 million USD (Figure 1). This analysis excludes 32 outlier organizations whose direct impact AUM fell further than two standard deviations away from the mean. The differential between the mean and the median, taken alongside the 32 outlier organizations whose impact AUM are two standard deviations higher than the mean, suggests that the average organization's allocation to impact investing remains relatively small, but that uptake among large organizations is growing.

Accelerated and enabled by educational efforts and the creation of frameworks by organization like the GIIN, the market will evolve in an escalating manner due to need (supply side) and investor interest (demand side).

Yuelin T. Yang, Chief Stewardship and Wellbeing Governance Officer, Tsao Pao Chee

This year, over half (59%) of organizations were repeats from the GIIN's 2022 market sizing exercise. The mix of new and repeat organizations in 2024 indicates the entry of new players in the impact investing field, alongside steady growth in the impact assets of existing funds. The impact AUM of repeat organizations included in the GIIN's market sizing studies since 2019 has seen a compound annual growth rate (CAGR) of 21% over the 5-year period.

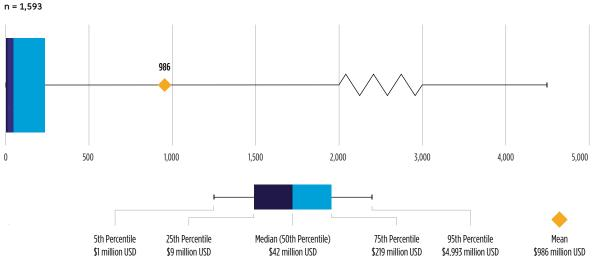


FIGURE 1. Distribution of organizations' direct impact investing AUM

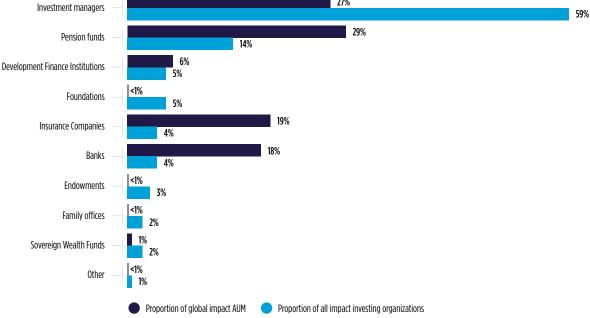
Note: This figure includes organizations with known AUM data. It shows directly invested capital only, as of end 2023, from the 5th through 95th percentiles. All figures in USD millions.

Source: Global Impact Investing Network (GIIN), 2024

Investment managers accounted for the majority of organizations in the sample (59%, Figure 2) and represented 27% of global impact AUM. Pension funds accounted for 14% of organizations in the sample but represented the plurality of AUM at 29%. Insurance companies, meanwhile, represented just 4% of the sample, but 19% of AUM. Other organization types in the sample included development finance institutions (5%), foundations (5%) and banks (4%).

n=920 27% Investment managers Pension funds

FIGURE 2. Representation of the global market size by organization type and assets under management



Note: This figure excludes investors for whom their organization type is unknown. "Other" organization types include enterprises or companies, religious institutions and other bespoke organization types.

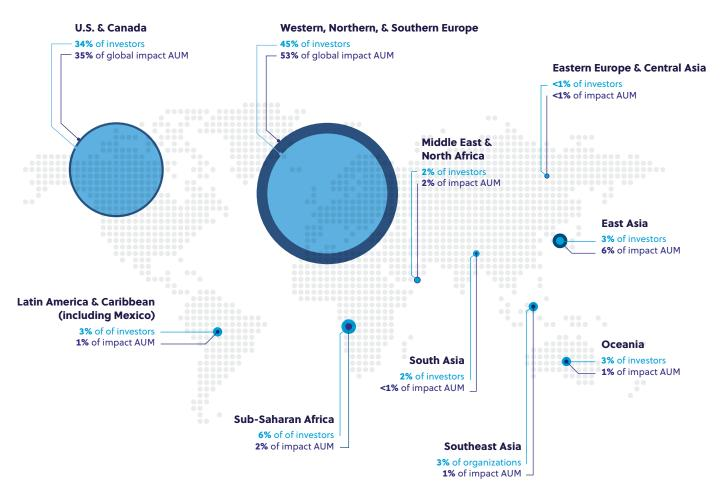
Source: Global Impact Investing Network (GIIN), 2024

We see an outsized proportion of investments being managed in Europe and the U.S. Though experiencing accelerated progress, Asia — along with emerging markets and the Global South — is still underrepresented and underinvested, and impact AUM allocation remains disproportionately insufficient in keeping pace with the growing needs, challenges and development opportunities in the region. The large SDG financing gap persists. However, while the mismatch remains, the gulf is not as disproportionate as it was previously. There is a steady interest towards pursuing impact investing in Asia, with wider participation from local allocators and managers.

Sugandhi Matta, Chief Impact Officer, ABC Impact

Among 1,475 organizations reporting on both their AUM and their headquarters' location, the vast majority are based in developed markets, primarily Western, Northern and Southern Europe (45%; Figure 3) and the U.S. and Canada (34%). Impact investors in emerging markets were most frequently headquartered in sub-Saharan Africa (6%), Southeast Asia (3%) and the Middle East and North Africa (2%). Investors based in developed markets managed 95% of the sample impact AUM, while organizations based in emerging markets accounted for 5% of impact AUM.

FIGURE 3. Organizational representation and impact AUM by headquarters location n=1,475



Note: This figure excludes organizations for which headquarters location is unknown. Source: Global Impact Investing Network (GIIN), 2024

While the size of the impact investing market is a key foundational data point, understanding the full implications of this figure requires deeper insight. The following sections complement the sizing analysis with broader understanding of dynamics to paint a more comprehensive picture of the forces shaping this market sizing study.

Capital influencers: Institutional asset owners

Market size expansion can be attributed to factors like the CAGR of impact AUM, the growth in the supply of capital and the increasing number of investor organizations. Notably, an analysis of market size data shows that it is the larger investors who are specifically fueling this growth. This raises the question: who are these major players in the market?

I would expect that we are continuing to see stable growth of the market over the coming years. This growth will be fueled by a steadily rising demand from an increasingly diversified investor base, particularly larger institutional investors.

Marc Moser, Head of Impact, Lightrock

There is growing evidence that institutional asset owners, in particular pension funds, but also insurance companies and sovereign wealth funds, are beginning to reshape their portfolios, incorporating impact-driven investments as a strategic priority.

Institutional investors exert influence in multiple ways. As universal asset owners, with \$80 trillion USD, they often serve as creditors to federal governments worldwide, giving them considerable global investment reach." "

Engaging institutional capital in impact investing can direct significant funds toward initiatives that support a just transition, particularly in newly industrialized nations. Moreover, these investors are a crucial source of long-term financing, fostering sustainable growth in developing countries.iv

Before the COVID-19 pandemic, the global financing gap to achieve the Sustainable Development Goals (SDGs) was estimated at \$2.5 trillion USD annually. That gap has since ballooned to \$4.2 trillion. Even mobilizing a small portion of the institutional capital could help narrow this divide. For instance, research has demonstrated that investing in climate-resilient infrastructure — spanning transport, energy, telecommunications, water systems and more, all linked to the SDGs — not only proves cost-effective but also stimulates local economic growth.vi

Institutional asset owners, due to the scale of their assets, are uniquely positioned to steer capital toward sustainable development solutions that align with both their beneficiaries' needs and financial goals. By channeling institutional capital into impact investing, they can play a critical role in securing a sustainable and equitable future for their stakeholders.

Capital influencers: Policy

All investing strategies, including impact investing, are naturally shaped by the political environment, power dynamics and policy frameworks in which they operate. Impact investors concur that macro market developments affect the priorities, structures and scalability of impact investing. Rising interest rates, inflation pressures, implications of climate change and the long tail of the COVID-19 pandemic are dominant factors with which investors grapple. Additionally, 65% of investors cited political developments in their local markets as an issue and 83% of investors noted confusing or conflicting guidance from government regulatory bodies as a challenge that has developed over the past five years.

Governments set the tone for impact investing by promoting certain sectors or social causes through policy initiatives. For instance, governments with more interventionist tendencies may create public-private partnerships, subsidies or tax incentives to encourage impact investments in underserved areas. In sub-Saharan Africa, regulatory bodies in Kenya, Nigeria and South Africa have aligned guidance for pension fund allocations to national development priorities such as affordable housing, vital infrastructure, economic growth and job creation. In so doing, and with partners like USAID providing catalytic mechanisms and technical assistance, local pension funds have seized the opportunity to diversify their strategies toward high impact local development that is aligned to government plans and which governments cannot alone do. Over \$774 million USD has been mobilized from institutional investors toward infrastructure, including clean energy and sustainable agriculture; 72% of the capital mobilized came from African institutional asset owners.

Regarding dynamics in developed markets, consumer sentiment and advocacy drives demand for investment products that lean toward a more sustainable world. Some argue that the consumer voice is often more powerful than government pledges in driving progress in areas like the transition of utilities toward renewable energy.* Further, recent consumer advocacy has significantly influenced shareholders' voting to guide corporate investment toward lower carbon emissions.*i

"Impact investing calls for the flow of private capital for public good. Alignment with policymakers on impact outcomes is therefore essential. Historic federal programs, such as the \$27 billion USD Greenhouse Gas Reduction Fund in the U.S. and many others, are helping to direct government funds and private sector capital into the intersection of energy transition and local economic development."

Fran Seegull, U.S. Impact Investing Alliance

The so-called "ESG backlash" in the United States has rippled through markets causing investors to become guarded. Especially when the practice of belonging to consortia such as the Net Zero Insurers Alliance for Insurers, part of the United Nation's established Glasgow Financial Alliance for Net Zero, may fall foul of antitrust legislation, investors have elected to withdraw public signaling of their commitments.xii

In my view, the impact investing market has the potential for substantial growth over the next five years. This expansion will be significantly driven by increasing commitments to climate solutions, as investors seek to address climate change and support the transition to a sustainable, low-carbon economy.

Danielle Brassel, Head of Responsible Investing, Zurich Insurance Group

Despite this headwind, investors are likely to continue to drive toward using their capital to make solid investment choices that simultaneously address our planet's capacity to thrive. In the context of an increasing number of uninsurable clients because of climate change, risk mitigation strategies, such as the consideration of ESG factors, are considered normal practice.xiii Looking forward, investors seek opportunities to invest in mitigation solutions to address climate change and preserve their client base; more than signaling, this sentiment will likely drive more capital toward these solutions.2

Finally, one of the most influential pieces of legislation in recent years is the transparency framework enacted by the European Union, requiring actors in the financial markets to disclose how they are addressing sustainability. The Sustainable Finance Disclosure Regulation (SFDR) is specifically designed to attract private funding toward the goal of a net-zero economy not only in Europe, but anywhere European investments are made. To comply with the regulation, asset managers must classify their funds according to the SFDR's system which ranges from funds with no sustainability scope (Article 6), funds with some sustainability scope (Article 8) or funds with sustainability as their objective (Article 9). The regulation appears to be driving behavior change, as early studies of over 4,000 Article 8 and 9 funds indicate they have decarbonized their investment portfolio more on average than a control set of funds who are signatories to the UN Principles for Responsible Investment.xiv While investment funds may be grappling with the cost and implications of adhering to SFDR disclosure, xv it is clear that regulations such as these drive practice and the supply of capital toward solutions that address social and environmental challenges.

Governments create enabling environments through policy frameworks and regulation, while advocacy and civil society influence public sentiment and drive demand for responsible investment practices. The intersection of politics, power and policy deeply influences the flow of capital toward the solutions we need.

² Learn more through GIIN Climate Initiatives and Resources.

Regional and related efforts to size the impact investing market

To further its mission of advancing the scale and effectiveness of impact investing around the world, the GIIN supports additional market sizing exercises. These selected studies offer valuable insights to investors with targeted interests.



Global Sustainable Investment Alliance

Report name: <u>Global Sustainable</u> <u>Investment Review</u>

Geography: Global

Focus: Sustainable and responsible

investing

Published: 2022 Key findings:

- In 2022, global sustainable investing assets amounted to \$30.3 trillion USD and 36% of global AUM.
- In non-U.S. markets, sustainable investment AUM have increased by 20% since 2020.

(PHENIX

Phenix Capital

Report name: Impact Fund

Universe Report

Geography: Global

Focus: Impact investing

Published: 2024

Key findings:

- Over the past three years, Phenix has seen a 15.3% increase in the number of impact managers and 104% growth in average target fund size.
- Of the 153 new impact funds launched in 2023, 75% were in private markets; concurrently, 27% were in emerging markets.

Pitchbook

Report name: 2023 Impact

Investing Update

Geography: Global

Focus: Impact investing

Published: 2023

Key findings:

- \$740.9 billion USD in AUM are controlled by private market impact funds.
- The 2023 fundraising environment was challenging, with a decline in impact fundraising.



Impact Investing Institute

Report name: The UK impact investing market: Size, scope, and potential

Geography: United Kingdom

Focus: Impact investing

Published: 2024

Key findings:

- The size of the U.K. impact investing market has grown to 7.6 billion pounds in AUM.
- Impact investing growth has outpaced the broader U.K. asset management sector.



Impact Europe

Report name: The Investing for Impact Manifesto

Geography: Europe

Focus: Impact investing

Published: 2024

Key findings:

- The potential size of the European impact investing market is over 1 trillion euros by 2034.
- An additional 813 billion euros are needed annually to meet the EU 2030 decarbonization target.



Report name: On the Way to

10% for Impact

NAB.

Geography: Netherlands

Focus: Impact investing

Published: 2024 Key findings:

 In 2022, impact investing accounted for 4 - 6% of all Dutch AUM.



GSG Impact Japan

Report name: The Current
State and Challenges of Impact

Investing in Japan

Geography: Japan

Focus: Impact investing

Published: 2024

Key findings:

- The impact investing market in Japan reached 11.5 trillion yen in
- Impact investments in Japan have increased 197% from over the last year.

Concluding remarks

The findings of this market sizing research underscore the accelerating momentum behind the impact investing industry. In 2024, impact investing is well-positioned to capitalize on this momentum as the urgency for action on social and environmental problems is mounting. The current pace of capital allocation towards the SDGs is far from sufficient to mitigate the worst effects of climate change and global inequality, but we can reverse this trend by engaging more investors, more capital and working together in new ways.

Impact investing remains one of the most powerful mechanisms to drive meaningful, systemic change toward a just, inclusive and sustainable world. As the industry matures, the opportunity to scale impact solutions is more critical than ever. By significantly increasing capital flows toward initiatives that solve our problems, the market can meet its full potential, ensuring that impact investing plays a central role in shaping and securing a resilient future.

"The substantial growth over recent years that has led to the remarkable size of the impact investing market today is a testament that the important role it plays in the broader investment and sustainability space has been recognized by actors across the spectrum. Impact investing has become a powerful and proven investment strategy that is here to stay."

Roberta Bosurgi, CEO, Impact Europe

Appendix I: Methodology

The GIIN arrived at this market size estimate by implementing a methodology that is rigorous, peer-reviewed and congruent with well-documented literature on sizing markets. The GIIN used the amount of capital in the impact investing market as a proxy for market size and counted only directly invested capital by both public market and private market asset owners and managers to avoid potential double counting. The steps taken to calculate the market size figure were as follows:

Compiled a database of impact investing organizations

The research team compiled a database of 6,029 known impact investing organizations based on the GIIN's existing data assets, including the GIIN's past research studies, the IRIS+ system and the impact classification system. This internal list was supplemented with organizational data on impact investors provided by third-party investor networks and data houses.

To be included in the dataset, organizations must make impact investments in accordance with the GIIN's definition. This means organizations must attest to clear intent to create positive environmental or social impact, actively measure the impact results of their investments, and seek a financial return. While these activities are self-declared, the nature of inclusion in the underlying datasets implies alignment with the definition of impact investing as well as contribution towards achieving impact via active management or other engagement. Since some third-party datasets require this attestation more strongly than others, the research team ranked each of the datasets in order of reliability. When the same organization appeared across datasets, priority was given to one data point over another based on this ranking.

After compiling data from the above resources, the research team conducted several checks to ensure data integrity. First, the research team conducted a manual check to ensure that there were no duplicate organizations in the dataset. Next, the research team identified a subset of organizations where the most recent impact AUM was not known. From this subset, the research team randomly selected a sample of 400 organizations to determine whether organizations listed were still in existence, using website review, and whether these organizations were investors, as opposed to intermediaries, investment advisors or consultants, using keyword analysis. After concluding this exercise and determining that 1% of the organizations in the data set were no longer in existence (95% confidence), the research team removed a conservative estimate of 1% of organizations with unknown AUM values from the sample.

Collected data on organization-level impact AUM

From the list of 6,029 organizations, the GIIN collected current impact AUM data for 2,767. In all instances where data on impact and non-impact AUM were provided, the GIIN only used impact assets in its analysis. While impact AUM data are self-reported by investors based on the GIIN's definition of impact investing, the GIIN conducted several data validation checks to ascertain the rigor and logic of the supplied data. For example, impact AUM data that varied substantially from previous years, contained gaps and had differences across datasets were manually checked for inconsistencies. Inconsistencies were clarified directly with the participating organizations when possible and otherwise disregarded.

The research team also used data submitted in previous GIIN Impact Investor Surveys from 2016 to 2023 to calculate a distinct CAGR value for each year to bring available data forward from each

year to 2024. The research team then estimated 2024 impact AUM values for organizations that did not submit data in 2024 by applying the relevant CAGR to the organization's most recently available AUM data.

To avoid double counting, the GIIN only used impact AUM for organizations making direct investments. Direct investors were identified either by self-reporting, by follow-up with specific organizations or as estimated based on sampling by organization type. Investors making only indirect investments were removed, along with outliers with impact AUM sitting more than two standard deviations from the mean and organizations determined to be intermediaries, investment advisors or consultants. This, along with a series of additional verifications and checks, left a sample of 2,767 organizations including outliers with known direct impact AUM. To estimate the number of active impact investing organizations in 2024, the research team added the total number of organizations with known AUM (2,767), along with 1,140 organizations with unknown AUM but known to be making direct investments.

Estimated the portion of the impact investing universe not captured in the analysis

Lastly, in building the dataset, it is reasonable to assume that the research team may not have captured all impact investing organizations making direct investments. Thus, it was assumed that 85% of the total impact investing market had been captured. The GIIN applied this coverage percentage to the sum of impact AUM values in the known universe to arrive at the GIIN's final estimate of market size.

Caveats and limitations

There are limitations to any research study that are prudent to highlight. In many cases, these limitations point to opportunities for further research and ongoing methodological enhancement. Readers of this report should consider the following limitations of this work:

- Market sizing studies are designed to determine an estimate in this instance, an estimate of the amount of capital being deployed for impact investments. Therefore, some degree of uncertainty is inherent in any market sizing exercise.
- The estimate in this report is a point-in-time approximation of the size of the impact investing market and should not be compared to previous GIIN market sizing estimates to deduce market growth. Market growth can be deduced through several perspectives in the data — the volume of the supply of capital, compound annual growth rate (CAGR) values, the number of impact organizations and finally the specific drivers within the data itself. The GIIN research team makes estimations that are grounded in industry standard, with appropriate sensitivity tests and rationale to arrive at this estimate.
- Despite rigorous data validation, there is a level of subjectivity in determining what does and does not count as impact assets. As more organizations adopt sustainability strategies, differentiation between impact and sustainability becomes both more difficult and more important. These definitional challenges might result in the underreporting of some impact AUM. The GIIN is working toward an inclusive collection approach that evaluates assets allocated to impact investing strategies on the basis of impact management practice.
- Data from third party data sources are crucial for market coverage but can have inconsistent methodologies. As such the research team has taken a mapping approach to data standardization. The GIIN is also working towards standardization through our annual survey data collection process.

Appendix II:Organizations providing data

The GIIN's research team thanks the following organizations for contributing to the GIIN's research surveys from 2016 to 2024, providing details of their impact investing activities. These datasets have informed the team's analysis and insights for this market sizing study.

1982 Ventures

4P CAPITAL

A to Z Impact

Aavishkaar Capital

ABC Impact

Abeloo SA

Abler Nordic AS

ABN AMRO

Acceso Impact Fund

Accion

Accion International

ACTIAM

Active Impact Investments

Acumen

Adjuvant Capital

Advance Global Capital

Aegon AM

ΑF

AFIG Funds

Africa Eats

Africa Enterprise Challenge

Fund (AECF)

African Alliance

AfricInvest

Afrika Kapital

AiiM Partners

Akina Foundation

Align Impact

Aligned Climate Capital

Allianz Global Investors

GmbH

Alphamundi

AlpInvest Partners

Alquity Investment Management

Alter Equity

Alterfin

Altitude Ventures

Altura Capital

Amam Ventures

American Baptist Home

Mission Society

American Cancer Society -

BrightEdge

American Century

Investments

Ameris Capital

Amethis

Amplifica Capital

Amplify Capital

Ankur Capital

Anthos Fund & Asset

Management

Apis Partners LLP

Apollo Global Management

Aqua Capital

Arborview Capital

Arcano Partners

Arisaig Partners

Artha Impact (Rianta Capital

Zurich)

Ashburton Investments

Ashid Asset Management LLC

ASN Impact Investors

Astanor

Astarte Capital Partners

Asteria Obviam

AV Ventures

Avanath Capital Management

AXA Investment Managers

Azimut Libera Impresa SGR

Baillie Gifford & Co

Bain Capital Double Impact

Bamboo Capital Partners -

ABC Fund

Barak Fund Management

Limited

Barrow Cadbury Trust

Bay of Plenty Community

Trust Inc

Beacon Fund

Beetree Capital

BELLE Michigan Impact Fund,

L.P.

BentallGreenOak

Bestseller Foundation

Bethnal Green Ventures

Beyond Capital

Big Issue Invest

Big Society Capital

Bintang Capital Partners Charles H. Hood Foundation Creative Ventures Berhad Chevne Capital / Chevne Crevisse Partners BlackRock Impact Real Estate Criterion Africa Partners Children's Investment Fund Blue Haven Initiative CTBC Financial Holding Foundation Blue like an Orange Capital daphni Christian Super **US LLC DBL** Partners Church Pension Fund Blue Orchard Finance Ltd Deetken Impact Circularity Capital LLP **BNP** Paribas **Destone Capital** Circulate Capital BonVenture Management **Developing World Markets GmbH** City Light Capital Development Investment **Boston Impact Initiative** City of Zurich Pension Fund Bank of Türkiye Brandon Capital Civitas Investment **Development Partners** Management Limited Brawn Capital International LLP Clear Skies Investment Bridge Investment Group Développement International Management Holdings LLC Desjardins Climate Fund Managers **Bridges Fund Management** Dla Vikas Capital Pvt Ltd. Closed Loop Partners LLC Bridges Israel DigitalMedia Jo **CNote** Brighter Investment **DOB** Equity Co Capital **Brighteye** Doris Duke Foundation **COFIDES** British International Double Delta (previously Investment Plc Common Fund for Credit Suisse) Commodities **BTG Pactual DPI LLP** Community Capital **Burnt Island Ventures** Dreilnden gGmbH Management LLC Business Oxygen **Dunhill Medical Trust** Community Finance **BWiz Capital** Earth Capital Community Housing Capital Calvert Impact East Capital Community Investment Cambridge Associates Management LLC **EBG Investment Solutions** Camco Community Reinvestment eCapital Entrepreneurial Fund USA **Partners** Candide Group Conscious Investment **EcoEnterprises Fund CAPER** Management **Fcofin** Capital 4 Development Conservation Resource Partners (C4D) Ecosystem Integrity Fund **Partners** Capria Ventures LLC Edentree Convergence Partners Capricorn Investment Group **EDFI Management Company** CoPeace PBC Caspian Debt **Edwards Mother Earth** Cordaid Investment Foundation Catalyst Investment Management Management **FFM** Cordiant Capital Ceetrus EG Capital Creas Ceniarth **Ehong Capital** Creation Investments Capital

Management, LLC

Champion Impact Capital

elea Foundation

elev8.vc Europe Impact Bridge Franklin Templeton **IMPACT Community Capital Elevar Equity Energy Impact Partners** FS Impact Finance Impact Earth **Enhanced Capital** Fundação Calouste Impact Engine Gulbenkian **Enterprise Community Loan** Impact Expansion Fundo Vale Fund Impact Finance **Envisioning Partners** Future Food Fund Impact Investment Exchange Future Planet Capital **Essex Investment Impact Investment Partners** Management, LLC Garden Impact Fund VCC **IMPact SGR** Estari Group Gatsby Africa Incofin Investment **EV Private Equity** Gawa Capital Partners SGEIC, Management **EXEO Capital INOKS Capital** GCM Grosvenor Fair4All Finance Inside Capital Partners **GEF Capital Partners** Famae Impact **Insitor Partners** GENUI GmbH **FARE Capital** Inspired Evolution Investment **GK Ventures** Management Fen Ventures Global Social Impact **Inspirit Foundation** Ferd Investments SGIIC Instituto Maranhense do Fiduciary Trust International Abacaxi Good Karma Ventures Finance in Motion Goodwell Investments International Climate Finance FINCA International Accelerator (ICFA) Gordon and Betty Moore FinDev Canada International Finance Foundation Corporation (IFC) **Finnfund** Gore Street Capital International Islamic Trade Five Seasons Ventures **Gray Ghost Ventures** Finance Corporation Flat World Partners GroFin Invest in Visions **FMO** GSSG Solar Investing for Development Fondaction Hamilton Lane Advisors Investisseurs et Partenaires Fondation Grameen Credit Handelsbanken Fonder Investment Fund for Agricole **HCAP** Partners Developing Countries (IFU) Fondation Lucie et André Heroad Investments Islamic Corporation for the Chagnon Development of the Private **HIP Investor** Fondo Bolsa Social Sector Honeytree Investment Fonds de finance sociale Cap iungo capital Management **Finance** J O Hambro Capital **HSBC** Asset Management For Purpose Investment Management **Partners** ICA Fund J&J Impact Ventures Ford Foundation **IDB** Invest Japan Post Insurance Co., Ltd. **FORE Partnership IDH Investment Management** Japan Social Innovation and Foundation Our Future IDP Foundation, Inc. Investment Foundation France Active ILX Management B.V. Jenga Capital

Impact Advisers Capital Ltd

IFFVentures

Franklin Real Asset Advisors

John D. and Catherine T.	Corporation (LISC)	National Community
MacArthur Foundation	Corporation (LISC)	National Community Investment Fund
Johnson & Johnson Impact	Lok Capital Lupoff/Stevens Family Office	Nephila Climate
Ventures	Luxembourg Microfinance	NESsT
Jonathan Rose Companies	and Development Fund	Neuberger Berman
JPMorgan Chase & Co.	MacArthur Foundation	New Forests
JumpFund	MainStreet Partners	New Market Funds
Kaeté Investimentos	Maj Invest	New Summit Investments
Kalamazoo Community Foundation	Manulife Investment	NEXT Generation Invest AG
Karandaaz Pakistan	Management, Timberland and Agriculture (MIMTA)	Nexus for Development
KawiSafi Ventures	Margaret A. Cargill	Nippon Life Insurance
Keio Innovation Initiative	Philanthropies	Company
Key Fund Investments Limited	MassMutual	Nissay Asset Management
KIBOW Foundation	Maycomb Capital	Corporation
Kilara Capital	MCE Social Capital	Noaber
Kiva Capital Management,	MEDA	Nordis Capital
LLC	MedAccess	Norselab
KKR	Medical Credit Fund	Northern Arc Investment Managers Private Limited
KL Felicitas Foundation	Mediterrania Capital Partners	NorthStar Impact
KOIS	Meiji Yasuda Life Insurance	Novare Holdings (Pty) Ltd
Kukula Capital Ltd	Company	Nuveen
Kumwe Hub	Mennonite Economic Development Associates	NZ Super Fund
L.S. Financial Service Inc.	Merck	Obviam
(Bernstein & Bernstein)	Mercy Corps Ventures	Ocean Born Foundation
La Financière de l'Echiquier	Mesoamerica	OeEB - Austrian Development
LAFCo	MicroVest Capital	Bank
LeapFrog Investments	Management	Oikocredit
Legal & General Capital	Mikro Kapital	Okavango Capital Partners
Leviticus Fund	Minderoo Foundation	Omidyar-Tufts Active
LGT Capital Partners	Mindshift Capital	Citizenship Trust
Lighthouse Infrastructure	Missio Invest	Omnivore
Lightrock	Mitsubishi UFJ Trust and	One to Watch
Lion's Head Group	Banking Corporation	Open Road
Living Cities	MN	Open Value Foundation
Living Standards Organization	Montanaro Asset Management	Pacific Community Ventures
LMDF	MOV Investimentos Ltda.	Pakistan Microfinance Investment Company
Local Enterprise Assistance Fund	MPM BioImpact	Partners Group
Local Initiatives Support	Munich Venture Partners	Patamar Capital
2 - F F - 2 - 2		1 2

SP Ventures Patron Capital Partners LLP. **Root Capital** Paul Ramsay Foundation **RS** Group St Patricks Missionary Society Peninsula Partners Rural Fund by Rabobank Stichting Leger des Heils Pension Fund of Early SA Capital Limited STOA Infra & Energy Childhood and Youth SAIL Venture Partners Sturgeon Capital Educators (PBU) Saison International Pte. Ltd. Sumitomo Life Insurance Persistent Company Sanlam Investments PGIM Real Estate Sumitomo Mitsui Trust (Hong Sany Foundation Phatisa Kong) Limited Sarona Asset Management Phenix Capital Group Summa Equity Sasakawa Peace Foundation Pickholz Capital Summit Africa Sätila Impact Investment Pioneer Invesment Funds Sunwealth Save the Children Impact Portocolom Supply Change Capital Fund Portugal Social Innovation SUSI Partners Schroders plc. Positive Ventures SV Health Investors SeaChange Capital Partners Potencia Ventures Swedfund International AB SEAF (Small Enterprise Power Sustainable **Sweef Capital** Assistance Funds) Proparco Second Horizon Capital Swiss Capacity Building Facility (SCBF) **Prudential** Security Trading Systemia Capital Limited Purpose Capital Shell Foundation Dt I OTIHAT Q-Impact SHIFT Invest Tamil Nadu Shelter Fund Quona Capital Shinsei Corporate Investment TAS Limited Quona Capital Management Ltd. **TELUS Pollinator Fund** Shinsei Impact Investment Limited **RAISE Impact** Temasek Ship2B Ventures **RBC Global Asset** Temporis Capital Management SIFEM AG **Tenacious Ventures REDF Impact Investing Fund** Simpact Ventures Terra Global Investment Renew Capital SJF Ventures Management Renewal Funds Skoll Foundation Terra Venture Partners Resona Asset Management **SLM Partners** The Annie E. Casey Foundation Resonance Snowball The Atmospheric Fund responsAbility Investments Social Investment Managers & Advisors LLC The Builders Fund Rethink Capital Partners Social Investment Scotland The Catherine Donnelly Foundation Ring Capital Sonen Capital The Finnish Climate Fund Rise Ventures Soros Economic Robeco Asset Management Development Fund The Genesis Fund

Southern Pastures

The J.W. McConnell Family

Rockefeller Brothers Fund

Foundation Unovis Asset Management

The Korea Social Value and UOB Venture Management Solidarity Foundation Pte Ltd

The Lemelson Foundation Upaya Social Ventures
The Lyme Timber Company Urban Impact Ventures

The Lyme Timber Company

Urban Impact Ventures

US International Development

The Rockefeller Foundation Finance Corporation (DFC)

The Vistria Group Van Lanschot Kempen

ThirdWay Partners

Van Leer Group Foundation

Variant Investments, LLC

VentureTECH Sdn Bhd

Verge Healthtech Fund

Total Impact Capital

Van Leer Group Foundation

Variant Investments, LLC

VentureTECH Sdn Bhd

Verge Healthtech Fund

Vestment Global Services

TowerBrook Capital Partners Vidia Equity

TPG, The Rise Funds Virginia Community Capital

Treehouse Investments, LLC Social Enterprises

TriLinc Global, LLC

Vital Capital

Vivriti Asset Management

Trill Impact GmbH

Trinity Church Wall Street

Triodos Investment

Management

Vontobel AM

Vox Capital

VP Capital

Triple Jump Wangara Green Ventures
Triple P Capital Wardhaven Capital Limited

TRIVE Venture Capital WaterEquity

True Wealth Ventures Weinberg Capital Partners

TUHF LTD (WCP)

Turner Impact Capital Wellington Management

TVM Capital Healthcare Wespath Benefits and Investments

TYR Asset Management Westfuller Advisors

TZP Group WHEB

U.S. International

Development Finance

Management

Women's World Banking Asset

Management

Corporation (DFC)

UB Forest Industry Green

Wariagement

World Education Services

Growth Fund WYNG 43 Social Investment

UBS AG Yunus Social Business

UBS Optimus Foundation Zevin Asset Management
Una Terra Venture Capital Zongo Development Fund

Union Bancaire Privée, Zurich Insurance Company Ltd

UBP S.A.

Appendix III: References

- i Higgins, K. (2024) Pension fund viewpoints: Driving impact at scale (I). Impact Investor. July 29. https://impact-investor.com/pension-fund-viewpoints-driving-impact-at-scale-i/
- ii OECD (2023), Pension Markets in Focus 2023, OECD Publishing, Paris, https://doi.org/10.1787/28970baf-en
- iii OECD (2023), Global Insurance Market Trends 2023, OECD Publishing, Paris, https://doi.org/10.1787/e141d5ff-en.
- iv Silvan, R. (2020) Transformational Investment: Converting Global Systemic Risks into Sustainable Returns. White Paper. WEF, Geneva.
- United Nations, Inter-agency Task Force on Financing for Development, Financing for Sustainable Development Report 2024: Financing for Development at a Crossroads. (New York: United Nations, 2024), available from: https://developmentfinance.un.org
- vi OECD (2024), G20/OECD Report on approaches for financing and investing in climate-resilient infrastructure, OECD Publishing, Paris, https://doi.org/10.1787/8f6d436a-en
- vii Hand, D., Sunderji, S., Ulanow, M., Remsberg, R., Xiao, K. (2024). State of the Market 2024: Trends, Performance and Allocations. Global Impact Investing Network (GIIN). New York.
- viii D'Alton, A. & Kirungie, N. (2024) How Africa's pension funds are financing the continent's infrastructure gap. Impact Alpha. September 13. https://impactalpha.com/102564-2/
- ix Alm, N. & Chawla, D. (2024) *Mobilizing African capital for African infrastructure without concessional financing.* Impact Alpha. September 4. https://impactalpha.com/mobilizing-african-capital-for-african-infrastructure-without-concessional-financing/,
- x Adesanya, A., Sidortsov, R., & Schelly, C. (2020) Act locally, transition globally: Grassroots resilience, local politics, and five municipalities in the United States with 100% renewable electricity. Energy Research & Social Science, Volume 67. https://doi.org/10.1016/jerss.2020.101579Z
- xi Ptak, T. (2023) The average person's daily choices can still make a big difference in fighting climate change and getting governments and utilities to tackle it, too. The Conversation. April 8. https://theconversation.com/the-average-persons-daily-choices-can-still-make-a-big-difference-in-fighting-climate-change-and-getting-governments-and-utilities-to-tackle-it-too-170442
- xii Wilkes, T., Hübner, A., & Sims, T. (2023) Insurers flee climate alliance after ESG backlash in the U.S. Reuters. May 26. https://www.reuters.com/business/allianz-decides-leave-net-zero-insurance-alliance-2023-05-25/
- xiii Stoter, H. (2024) Commentary: Why the backlash? Sustainable investing is simply better investing. Pensions & Investments. July 30. https://www.pionline.com/
- xiv Webb, D. (2024) *SFDR has helped drive funds decarbonization, study finds.* Responsible Investor. January 3. https://www.responsible-investor.com/sfdr-has-helped-drive-fund-decarbonisation-study-finds/
- xv Hand, D., Sunderji, S., Ulanow, M., Remsberg, R., Xiao, K. (2024). State of the Market 2024: Trends, Performance and Allocations. The Global Impact Investing Network (GIIN). New York.

About The GIIN

The Global Impact Investing Network ("GIIN") is a nonprofit 501c(3) organization dedicated to increasing the scale and effectiveness of impact investing through research, education and other activities. Readers should be aware that the GIIN has and will continue to have relationships with many organizations identified in this report, through some of which the GIIN has received and will continue to receive financial and other support.

These materials do not constitute tax, legal, financial, or investment advice, nor do they constitute an offer, solicitation, or recommendation for the purchase or sale of any financial instrument or security. The information contained in these materials is made available solely for general information purposes. The GIIN has collected data from third parties for this document that it believes to be accurate and reliable, but the GIIN does not warrant the accuracy, completeness or usefulness of this information. Any reliance you place on such information is strictly at your own risk. We disclaim all liability and responsibility arising from any reliance placed on such materials by any reader of these materials or by anyone who may be informed of any of its contents. Readers should consult with their own investment, accounting, legal and tax advisers to evaluate independently the risks, consequences, and suitability of any investment made by them.

